The aims of SC4DEVO and SC4DEVO-1

Bob Mann

Institute for Astronomy and National e-Science Centre, University of Edinburgh

Outline

■ Background - SC, DE & VO

■ The SC4DEVO project

■ The SC4DEVO-1 workshop

Background - SC, DE & VO

SC 4 DE VO

Service Composition


for

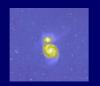
Data Exploration in the

Virtual Observatory

VO - Virtual Observatory


- Federation of astronomical data sources
 - Why?
- Images of M51 (courtesy Alex Szalay & Jim Gray)

















ROSAT ~keV DSS Optical 2MASS 2μ IRAS 25μ

IRAS 100μ

GB 6cm

NVSS 20cm WENSS 92cm

- Differences in:
 - Physical emission mechanism
 - Instrumental characteristics

VO - Virtual Observatory

- Starting with heterogeneous data sources
 - Aim for interoperable federation
 - International effort with a body to act as a standards agency and a coordinator



- Progress fairly good so far
 - Can expect to have some sort of interoperable data federation within next few years

VO...and DE

- What will be in the VO?
 - Dominated by ~10 sky survey databases
 - ~10² attributes in largest
 - ~10⁸-10⁹ entries in largest
 - ~ 1 Petabyte in total
- The VO will be a large multivariate dataset of high dimensionality
- How do we do science with that?

...need data exploration!

A VO DE Scenario

A scientist has a hunch about connections

between the properties of brightest cluster galaxies (BCGs) and those of their host clusters

 Query the VO and construct a sample of BCG/cluster pairs – say, 400 attributes for 10,000 pairs

A VO DE scenario (2)

- Run a stats package and find the 20 attributes with highest information content
- Plot a grid of scatter plots for pairs of these, arranged in order of strength of correlation between them
- See that, say, six attributes have strong correlations between them

A VO DE scenario (3)

- Select a representative sample of 200 clusters
- Step through visualizations of subspaces of the 6-D parameter space
- See, say, three clusters of points
- Assess statistical significant of these for all 10,000 BCG/cluster pairs
- Try and figure out what it all means

A VO DE scenario (4)

- Features of this scenario
 - Use of a number of different tools
 - Coupling of data mining & visualization
 - Some interactive steps
 - Maybe some iteration
- Our challenge is to work out how to do this!

DE - Data Exploration

- DE = Data Mining + Visualization
- The coupling of data mining and visualization is the key
- A route into the data
 - Finding significant patterns to follow-up
- Is this situation unique to astronomy?
 - No, e-science is driven by data avalanche

SDMIV Workshop

- Scientific Data Mining,
 Integration and Visualization
- Edinburgh, October 2002
- 50 participants
 - astronomy, atmospheric science,
 bioinformatics, chemistry, digital libraries,
 engineering, environmental science, experimental physics, marine sciences, oceanography, *plus* CS data mining, visualization, Grid computing

Science

Visualization

Software

Data Mining

http://www.nesc.ac.uk/talks/sdmiv/report.pdf

Lessons from SDMIV

- CS and Apps people want to interact
 - See mutual benefit from collaboration
- Common problems in all disciplines
 - Lots of distributed data in many formats
- Lots of DM and Vis software out there, but...
 - Doesn't match how we work now
 - Don't know what to use or where to find it
 - How does it fit into the computational infrastructure we're building?...VO, Grid, etc

The "Marzipan Layer"

(© Malcolm Atkinson)

- Christmas Cake metaphor for web/Grid services stack in e-science
 - Fruit Cake = core services
 - Up to, and including, data integration
 - Icing = specific apps written by scientists
 - Marzipan = what goes in between
 - Some mix of truly generic and domain-specific stuff?
 - Wrapping apps, data structures, format conversion and...?
- The Marzipan Layer is a nice metaphor
 - Shows importance of SC for DE
 - But what does it mean in detail?

The SC4DEVO Project

The SC4DEVO Project

- UK e-Science Programme launches "International Sister Projects" initiative
 - Money for workshops first, staff later
- Aside: UK e-Science Programme
 - ~£200M over six years for a range of projects: domain-specific, technologyspecific and supportive CS research
 - A Good Thing boosting interaction between CS and domain scientists

SC4DEVO Proposal

■ Aim:

- Work out how to do VO data exploration
- How to generalise to e-science
- What goes in the Marzipan Layer?
- Anglo/Australian/US consortium
 - UK: AstroGrid Data Exploration Framework
 - Aus: CSIRO Grid Computing group
 - US: GRIST project, plus related VO people
 - plus DM, Vis, workflow, Grid researchers

SC4DEVO Workshops

- Plan four workshops in 2004 and 2005:
 - 2004: Edinburgh (Jan), Caltech (Jun)
 - 2005: Edinburgh (Jan), Canberra (Jun)
- Jun workshops focused on VO specifics,
 Jan ones accompanied by an SDMIV-like workshop covering more disciplines
- One of four successful applications
- Later start than expected

The SC4DEVO-1 Workshop

SC4DEVO-1 Goals

- Foster collaboration between VO people and CS researchers in SC and DE areas
 - Generate research agenda for future funding
- Overview of full SC4DEVO topic
 - Where are the gaps in our current thinking?
 - What are the pressing research topics?
 - What can we do during these workshops?
- Deliverable: workshop report and web page with all presentations

SC4DEVO-1 Format

- 3½ day workshop
 - 2 ½ days scheduled with talks
 - 1 day unscheduled for discussion
- Talks: 45 minute slots
 - 30 mins material allow discussion
- Identify topics for detailed discussion
 - Pick up on Thursday in break-outs?

Summary

- VO needs DE within SC framework
 - So do many other disciplines
- Bring together multidisciplinary team
 - To look at SC4DEVO, then generalise
 - What goes in the Marzipan Layer?
- Foster collaboration with an eye to future funding...and have a good time!

